





# AICTE 360 Degree Feedback Principal

### **Smart Cookie Rewards Pvt. Ltd.**

Bldg 55, Prashant Society,

Behind Krishna Hospital

Paud Road, Kothrud, Pune,

Maharashtra, India - 411029

Email - help@smartcookie.in

Smart Cookie Helpline No. - +91-7219193815

Tel No. +91-20-25434632 / 22 | Ext: 206

# AICTE 360 Degree Principal Feedback

System allows Teachers to add following feedback.

Sr No.	Login User	User can able to give feedback
1	Principal	a) Teaching Process
		b) Contribution to Society
		c) Departmental Activities
		d) Institute Activity
		e) ACR

Login to Teacher with valid credentials

## **Steps to be follow for giving AICTE feedback:**

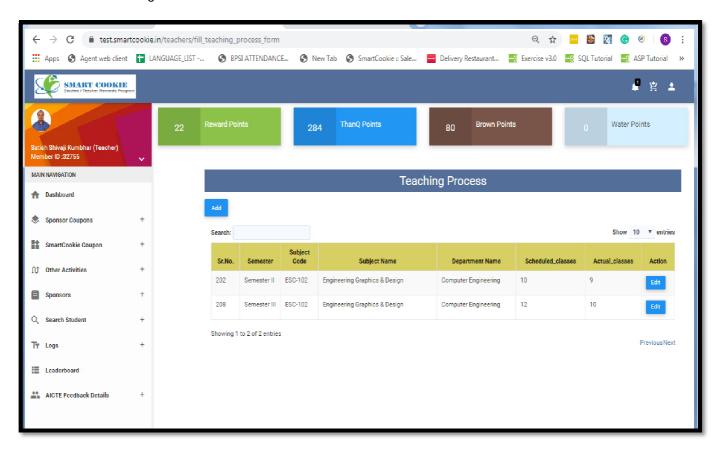
Login with valid credentials of Teacher (Credentials provided to user by Email and SMS)

Institute id	Institute id provided into mail / SMS
Email ID	Email id provided into mail / SMS
Password	Password provided into mail / SMS

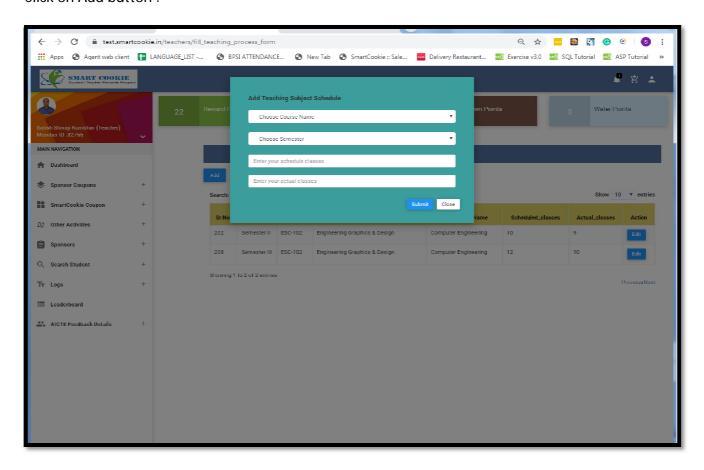
### a) For Adding Teaching Process:

Click on AICTE Feedback Details

Click on Teaching Process:



### Click on Add button:



Select Subject from 'Choose Course Name field'

Select Semester

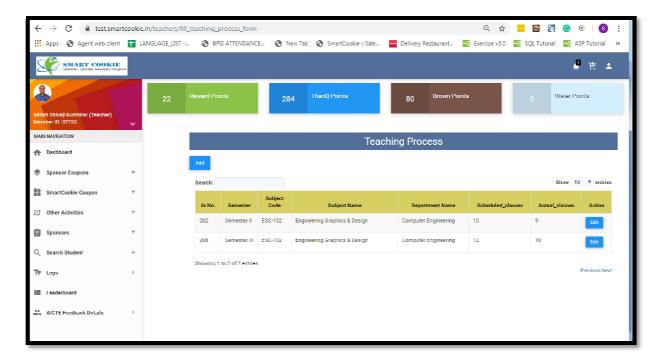
**Enter Schedule Classes** 

**Enter Actual Class** 

Click on Submit

**Note: Schedule Classes >= Actual Classes** 

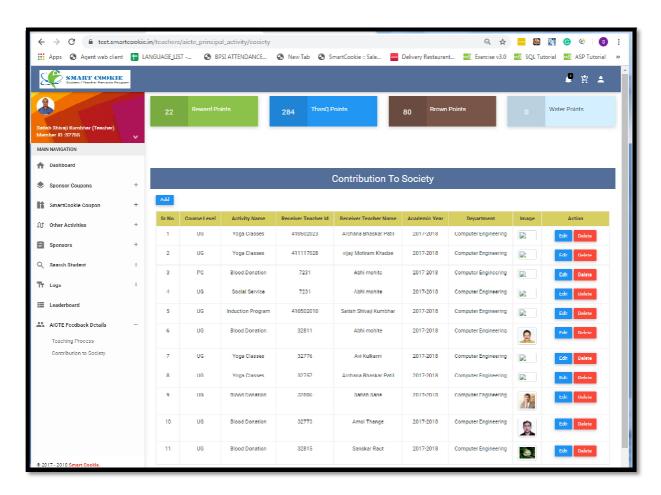
After Submitting Teaching process, Record will display on your screen



# b) For adding Contribution to Society

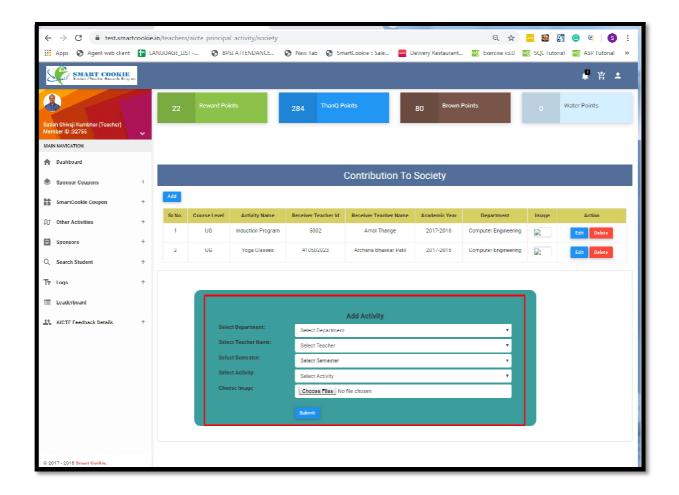
Click on AICTE Feedback Details

Click on Contribution to Society



Click on Add button:

If you have many entries then after click on add button click scroll down the page



Select Teacher

Select Semester

**Select Activity** 

Choose File, Upload Image if available

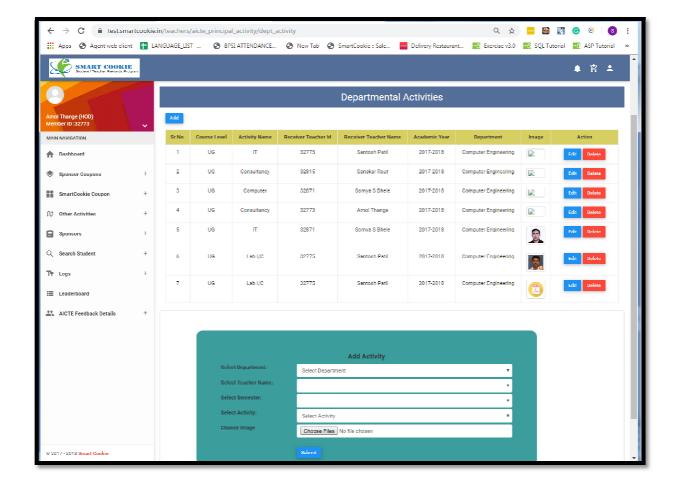
Click on Submit

After Submitting feedback for Contribution to Society, Record will display on your screen

### C) For Giving feedback for Departmental Activity

Click on AICTE Feedback Details

Click on Departmental Activity (This option available for HOD and Principal)



Select Teacher

Select Semester

Select Activity (Departmental Activity)

Choose File, Upload Image if available

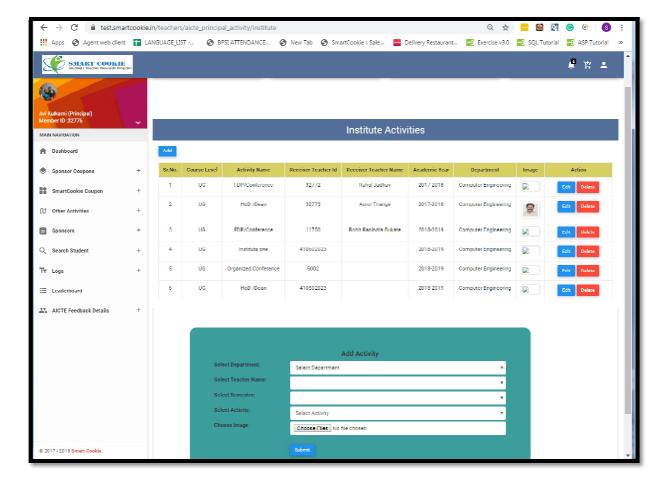
Click on Submit

After submitting feedback for Departmental Activity, Record will display on your screen

### d) For Giving feedback for Institute Activity

Click on AICTE Feedback Details

Click on Institute Activity (This option available only for Principal)



Select Teacher

Select Semester

Select Activity (It shows list of Institute Activity)

Choose File, Upload Image if available

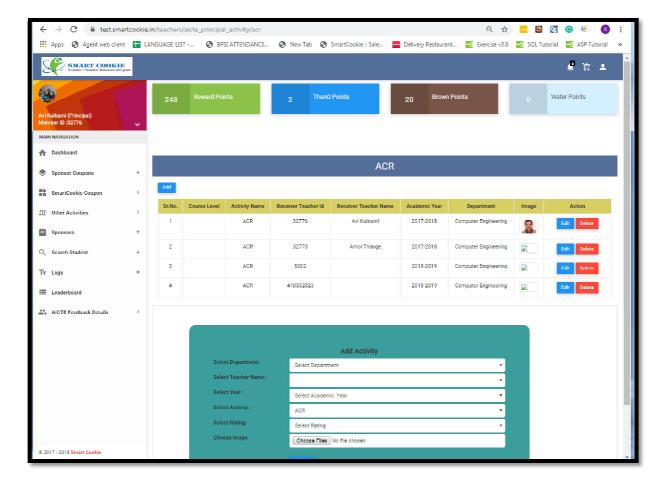
Click on Submit

After Submitting Institute Activity, Record will display on your screen

### e) For Giving feedback for ACR

Click on AICTE Feedback Details

Click on ACR (This option available only for Principal)



Select Teacher

Select Semester

Select Activity (It shows Activity ACR)

Select Rating for selected teacher

Choose File, Upload Image if available

Click on Submit

After Submitting feedback for ACR, Record will display on your screen